## Vishay Dale



# Metal Film Resistors, Industrial Power, Flameproof



#### **FEATURES**

- · Small size suitable for 1/2, 1 & 2 watt applications
- · High power rating, small size
- Flameproof, high temperature coating meets EIA RS-325-A
- Excellent high frequency characteristics
- · Low noise
- · Low voltage coefficient
- Tape and reel packaging for automatic insertion (52.4 mm inside tape spacing per EIA-296-E)
- · Lead (Pb)-free version is RoHS Compliant





RoHS\*

STANDARD ELECTRICAL SPECIFICATIONS							
GLOBAL MODEL	HISTORICAL MODEL	POWER RATING P <sub>70</sub> °C	LIMITING ELEMENT VOLTAGE MAX.	TEMPERATURE COEFFICIENT	TOLERANCE	RESISTANCE RANGE	E-SERIES
		w	<b>V</b> ≃	ppm/°C	%	Ω	
CCF02	CCF-2	2.0	350	100	± 1, ± 5	4R99 - 1M	96 for 1 % tolerance 24 for 5 % tolerance

TECHNICAL SPECIFICATIONS					
PARAMETER	UNIT	CCF02			
Rated Dissipation at 70 °C	W	2.0			
Maximum Working Voltage	∨ ≅	≤ 350			
Insulation Voltage (1 min)	$V_{\rm eff}$	> 500			
Dielectric Strength	VAC	900			
Insulation Resistance	Ω	≥ 10 <sup>11</sup>			
Operating Temperature Range	°C	- 65 / + 230			
Terminal Strength (pull test)	lb	2			
Failure Rate	10 <sup>-9</sup> /h	< 1			
Weight (max)	g	0.35			

MATERIAL SPECIFICATIONS		
Element:	Proprietary nickel-chrome film	
Solderability:	Satisfactory per MIL-STD-202, Method 208.	
Core:	Fire-cleaned high purity ceramic	
Termination:	Standard lead material is solder-coated copper. Solderable and weldable per MIL-STD-1276, Type C.	

MARKING			
- 5 band colorband for ± 1 %			
- 4 band colorband for ± 5 %			

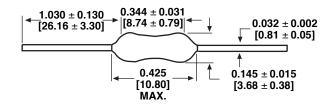
GLOBAL PART NUMBER INFORMATION						
New Global Part Nu	New Global Part Numbering: CCF02301RFKR36 (preferred part numbering format)					
C C F 0 2 3 0 1 R F K R 3 6						
GLOBAL MODEL	RESISTANCE VALUE	TOLERANCE CODE	TEMPERATURE COEFFICIENT	PACKAGING	SPECIAL	
CCF02	R = Decimal K = Thousand M = Million 4R99 = 4.99 Ω 680K = 680 kΩ 1M00 = 1.0 MΩ	F = ± 1 % J = ± 5 %	<b>K</b> = 100 ppm	E36 = Lead Free, T/R (250 R36 = Tin/Lead, T/R (250	<u> </u>	
Historical Part Num	ber example: CCF-23010	3010	be accepted)	F	R36	
HISTORICAL MOD	EL RESIS	STANCE VALUE	TOLERA	NCE CODE	PACKAGING	

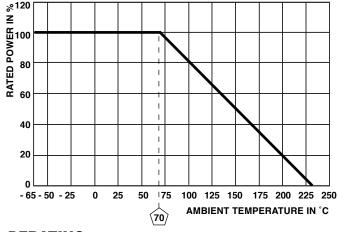
<sup>\*</sup> Pb containing terminations are not RoHS compliant, exemptions may apply

Metal Film Resistors, Industrial Power, Flameproof

Vishay Dale

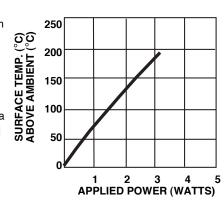
#### **DIMENSIONS** in inches [millimeters]





Surface temperatures were taken with an infrared pyrometer in + 25 °C still air.

Resistors were supported by their leads in test clips at a point 0.5" [12.70 mm] out from the resistor body ends.



### **DERATING**

#### **SURFACE TEMPERATURE vs POWER**

PERFORMANCE			
TEST	MAX. ∆R (Typical Test Lots)		
Thermal Shock	± 1.0 %		
Short Time Overload	± 0.5 %		
Low Temperature Operation	± 0.5 %		
Moisture Resistance	± 1.5 %		
Resistance to Soldering Heat	± 0.5 %		
Shock	± 0.5 %		
Vibration	± 0.5 %		
Terminal Strength	± 0.5 %		
Dielectric Withstanding Voltage	± 0.5 %		
Life	± 2.0 %		

## **Legal Disclaimer Notice**



Vishay

### **Notice**

Specifications of the products displayed herein are subject to change without notice. Vishay Intertechnology, Inc., or anyone on its behalf, assumes no responsibility or liability for any errors or inaccuracies.

Information contained herein is intended to provide a product description only. No license, express or implied, by estoppel or otherwise, to any intellectual property rights is granted by this document. Except as provided in Vishay's terms and conditions of sale for such products, Vishay assumes no liability whatsoever, and disclaims any express or implied warranty, relating to sale and/or use of Vishay products including liability or warranties relating to fitness for a particular purpose, merchantability, or infringement of any patent, copyright, or other intellectual property right.

The products shown herein are not designed for use in medical, life-saving, or life-sustaining applications. Customers using or selling these products for use in such applications do so at their own risk and agree to fully indemnify Vishay for any damages resulting from such improper use or sale.

www.vishay.com Revision: 08-Apr-05